

Overseas Experience With Emissions Trading Schemes

Stuart Frazer and Murray Dyer



26 March 08

Emissions Trading & Policy Summit, Wellington, NZ



Presentation Outline

- > Voluntary markets International Perspective
- > International Emissions Trading Schemes
- > Supply and Demand Considerations
- > Kyoto Markets Structure and Price Drivers

26 March 08

Emissions Trading & Policy Summit, Wellington, NZ



Voluntary Markets from International Perspective

26 March 08

Emissions Trading & Policy Summit, Wellington, NZ

3



Voluntary Market

> Voluntary - all carbon offset trades that are not required by regulation

Buyer motivations		Seller motivations		
0	manage climate change	0	project developers	
0	innovative philanthropy	0	aggregators / wholesalers	
0	PR	0	retailers	
0	prepare for or deter regulatory schemes			
0	on-sell at profit			

- > First known voluntary trades in 1989
- > By 2002 regulatory market momentum
- > 2006 voluntary markets back in vogue
- > 2008 and beyond Voluntary markets role with compliance markets?

26 March 08

Emissions Trading & Policy Summit, Wellington, NZ



Voluntary Market Volumes



Source: The Katoomba Groups; Ecosystem Marketplace & New Carbon Finance State of the Voluntary Carbon Markets – July 2007
26 March 08 Emissions Trading & Policy Summit,
5
Wellington, NZ



Voluntary Market Volumes in Context of Kyoto

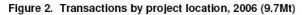
Table 1: Keeping Up with Kyoto? The Voluntary Markets in Context

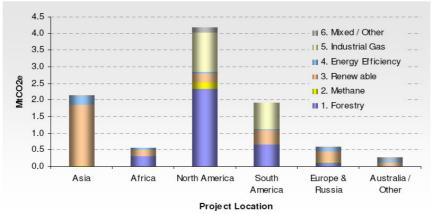
	2006 Volume (Million tCO ₂)	2006 Value (US\$ Million)
Voluntary OTC Offset Market	13.4	54.9
CCX	10.3	36.1
Total Voluntary Market	23.7	91
Other GHG Trading Schemes		
EU ETS Trading Scheme ²	1,101	24,357
Primary Clean Development Mechanism	450	4,813
Secondary Clean Development Mechanism	25	444
Joint Implementation	16	141
New South Wales	20	225

26 March 08 Source: The Katoomba Groups; Ec**ളംങ്ങൾക്ക് Phaldings & Profile of State of State**



Voluntary Market Project Types & Locations





Source: The Katoomba Groups; Ecosystem Marketplace & New Carbon Finance State of the Voluntary Carbon Markets – July 2007

26 March 08

Emissions Trading & Policy Summit, Wellington, NZ

7



Voluntary Market Myriad of Specifications & Prices

Table 2: Voluntary Standards

Some voluntary offset standards, associated project types & additionality requirements

| Some voluntary offset standards, associated project types & additionality requirements
| Additionality | Additionali

Standard	Sponsoring Organisation	Project Types	Additionality Requirements	Verification	Market Share	Registry	Price Range
Contract Development Mechanim	UNFCCC	All minus REDD/ New HFC, Nuclear	Yes	3rd party	large	Yes	Euro 14-30
Gold Standard for voluntary emission reductions	Gold Standard Foundation	Renewable energy, energy efficiency	= CDM	3rd party	small but growing	Planned	Euro 10-20
Voluntary Carbon Standard (VSC) v2	IETA, Climate Group, World Economic Forum	List of 15 categories, LULUCF, others to be specified	Steering Committee to specify	3rd party	new, likely to be large	Planned	Euro 5-15
VER+	TUV, SUD	CDM minus large hydro	= CDM	3rd party	small but growing	Yes	Euro 5-15
ISO 14064	International Standards Organisation	Any	Specifies its own	3rd party	n/a	n/a	n/a
Chicago Climate Exchange	CCX	Any	n/a	3rd party	large in US	Yes	Euro 1.2 - 3.1
CCBA project design standards	community and biodiversity	Land use	Specifies its own		large for lulucf	n/a	Euro 5-10
Voluntary Offset Standard (VOS)	European carbon investor services (ECIS)	Any except nuclear, HFC-23, large hydro	Same as CDM excluding large hydro	Planned	n/a	Planned	n/a

- Wholesale vs Retail
- > Caisse des Depot study observed price ranges from US\$1 \$78

26 March 08 Emissions Trading & Policy Summit, Wellington, NZ



Voluntary Market International Trends

- > Flight to quality
- > Move to internationally recognised standards (VCS, GS)
- > Calls for greater regulation of standards
- > Internationally recognised registries
- > UK Government directive CDM standards for Govt offsetting
- ➤ International market projected to grow to ~70Mt CO2e in 2008

26 March 08

Emissions Trading & Policy Summit, Wellington, NZ 9



Voluntary Market in Context of NZ ETS

- Proposed legislation point of obligation all sectors all gases by 2013
- ➤ Double counting should I phase back voluntary offsetting as compliance market sectors are expanded through to 2013
- Voluntary offsetting cost & risks vs economic benefit
- Government acknowledges voluntary sector in legislation
- > International freight and aviation

26 March 08

Emissions Trading & Policy Summit, Wellington, NZ



Voluntary Market - Key Issues

- > Buyer beware
- > Standards, audit trail & retirement of units with reputable parties
- > Carbon neutral statements
 - > measuring standards and 3rd party validation
 - > active carbon reduction program
 - > future liability and costs of carbon neutral commitment
 - > consumer protection regulations
- > Double Counting voluntary offsetting vs NZ ETS all sectors all gases

26 March 08

Emissions Trading & Policy Summit, Wellington, NZ

11



International Emissions

Trading Schemes & Experience

26 March 08

Emissions Trading & Policy Summit, Wellington, NZ



International Emissions Trading Schemes & Experience

- National Schemes
 - > Many in Development
 - Australia
 - US
 - Canada
 - NZ
 - Japan, ...?
 - But Experience is Limited
 - EU ETS
 - UK ETS
 - Norway ...

- Kyoto Trades
 - ➤ Government to Government
 - Japanese Industry
 - > EU ETS Participants
 - > NZ ETS Participants...
- Voluntary Markets
 - Chicago Climate Exchange
 - "Offsetting"

26 March 08

Emissions Trading & Policy Summit, Wellington, NZ 13



Australia



- Kyoto Target:
 - > 8% above 1990 Levels
 - > ratified 2008
 - "on track"
 - Rudd Target 60% reduction by 2050
- Emissions Trading
 - NSW scheme
 - National studies
 - States & Territories
 - PM Task Force
 - ➤ Garnaut Review
 - > ETS Language cautionary
 - Timeline now released



26 March 08

Emissions Trading & Policy Summit, Wellington, NZ



Australia Emissions Trading Timeline



- March to June 2008: preliminary consultations on technical issues with industry and non-government groups;
- ➤ July 2008: public release of a Green Paper;
- > December 2008: release of exposure draft legislation;
- ➤ March Mid 2009: Bill considered by Parliament;
- > 2009: Consultation on emissions trading regulations;
- ➤ 3rd quarter 2009: Act enters into force, regulator established;
- > 2010: Emissions trading scheme will commence.

March 17, 2008

26 March 08

Emissions Trading & Policy Summit, Wellington, NZ

15



Australia Emissions Trading - Garnaut





Nach 200

Garnaut Climate Change Review ETS Discussion Paper

Released 20th March 2008

- G
- All Sectors, All gases
 - Forestry/Ag later
- Stringency linked to International Agreement status
- International Linking
 - Sought in "judicious & calibrated manner"
- Point of Obligation determined by sector

"We will carefully consider Professor Garnaut's views, as well as those of the community and business, as we develop our Green Paper on emissions trading."

> Minister Penny Wong 20th March 2008

- Allocation by auction...
 - TEEII recognised free permits or alternatively \$
- No Price Cap
- Banking and Borrowing (from state) allowed
- Penalty + Make Good provision
- Independent Authority
- Revenue Recycling (A\$7 20 billion)

26 March 08

Emissions Trading & Policy Summit, Wellington, NZ



Canada



Kyoto Target:

- ➤ 6% below 1990 Levels
- > 1990 = 572 million tCO2e
- **Status** (March 2008)
 - > 25% above 1990 level
 - > >32% above Kyoto target
 - BAU 2020 58% above 1990 levels (940 Mt)

Kyoto Actions

- Ratified December 2002
- > January 2006 election
 - Conservatives win
 - campaign platform "scrapping Canada's Kyoto commitments"
- February 2007 Minister Baird
 - "Canada will not attempt to meet Kyoto's greenhouse gas targets"

Discussion Papers "*Turning the Corner*" 10 March 2008 20% reduction on 2006 levels by 2020 (330Mt reduction)

26 March 08

Emissions Trading & Policy Summit, Wellington, NZ

17



Canada Industry Emissions Trading



• Turning the Corner –Regulated Framework for <u>Industrial</u> GHG Emissions

- > Starts 2010
- Power, oil/gas, pulp/paper, iron/steel, aluminium, cement, lime, chemicals/fertiliser...
- Intensity Based targets
 - 18% reduction on 2006 by 2010
 - 2% reduction p.a. thereafter
 - But industrial "fixed" process emissions have a 0% target
- Fixed caps in 2020-2025 period (US position allowing)
- Pool of credit for early action reward
- > Domestic Offsets + CDM CERs allowed

26 March 08

Emissions Trading & Policy Summit, Wellington, NZ



United States

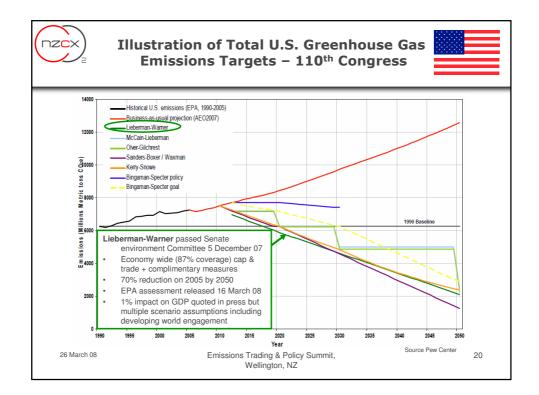


- A Fractured Response...
- National Level
 - > Bush opposed Kyoto ratification in 2002
 - McCain-Lieberman Climate Stewardship Act (2003 and 2005) fails to get traction
 - Republicans opposed the Bill 49-6, while Democrats supported it 37-10
 - ➤ Multiple Bills in 110th Congress
- States Level
 - > Multiple initiatives
- Presidential elections November 2008...



26 March 08

Emissions Trading & Policy Summit, Wellington, NZ





U.S. Regional Initiatives





Source Pew Center

- Regional Greenhouse Gas Initiative (RGGI)
 - ➤ Power Sector Only (2009-14)
 - Auction of allowances
 - Offsets allowed
 - First forward trade announced at \$7 (19 March 08)
- Mid Western GHG Reduction Accord (MGGI)
 - Signed 15 Nov 2007
 - > ETS design due Nov 2008
- Western Climate Initiative (WCI)
 - > 22 August 2007 Goal set 15% reduction on 2005 by 2020

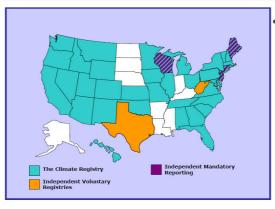
26 March 08

Emissions Trading & Policy Summit, Wellington, NZ 21



U.S. GHG Reporting and Registry Programs





- The Climate Registry
 - > 30 states signed up 8 May 2007
 - Now 39 members
 - ➤ Aim is consistent and transparent measurement between states.

26 March 08

Emissions Trading & Policy Summit, Wellington, NZ



Japanese Government



- Kyoto Target:
 - > 6% below 1990/5 Levels
 - ➤ ~1.185 billion tCO₂e
- Status
 - ≥ 2005 1.264 billion tCO₂e
 - > Carbon Positive:
 - March 2006 7.8% above 1990 level...
 - reduction measures drop this to 2.1% above 1990
 - ▶ 8% of 1990 offset purchase required ~ 88*5=440 Mt
 - ➤ Reality ~ ??? Mt

Kyoto Actions

- > AAU Activity (incl. GIS)
 - (MoU)
 - Hungary (Dec 07) (10MT + 30-40MT
 - Russia (Feb 08)
 - Poland (Mar 08)
 - Ongoing discussions
 - Czech Republic, Latvia, Lithuania.

A Japanese ETS? - now considered post 2013

"Linked to Post Kyoto International Agreement". Feb 08

26 March 08

Emissions Trading & Policy Summit, Wellington, NZ

23



Japanese Business



- Keidanren Voluntary Action Plan:
 - > 34 industrial and energy sectors
 - > GHG reduction targets
 - > Ends in 2010
- JVETS (another option)
 - Japan's Voluntary Domestic Emissions Trading Scheme - May 2005
- Kyoto offsets allowed to meet obligations
 - Remitted to Japanese Government

- Business Kyoto ActionsCDM Activity
 - CER Purchasers to 2010:
 - Iron & Steel 44 Mt
 - Power 120 Mt
 - Significant CDM Investors
 - 305 of 2137 projects (14%)
 - 17 of 74 HFC23 projects (22%)
 - GIS AAU interest from banks

26 March 08

Emissions Trading & Policy Summit, Wellington, NZ



Europe - The EU ETS



- EU ETS operating since 2005
 - ➤ Phase I 2005-7 (trial)
 - > Phase II 2008-12 (Kyoto CP1)
 - > Phase III 2013-20 (proposals 23 January 2008)
 - > Phase III significant design issues:
 - Sectors & Gases
 - Allocation Methods
 - International Linking

26 March 08

Emissions Trading & Policy Summit, Wellington, NZ

25



Europe - The EU ETS Sectors, Gases and Allocation



- Sectors & Gases
 - Phase I & II; CO₂ only
 - combustion>20mw,
 oil refining, coke, ore,
 iron & steel, cement &
 lime, glass, ceramics,
 pulp & paper
 - Phase III; CO₂, N₂O, PFCs
 - Aviation (2011?), petrochemicals, aluminium, ammonia (fertiliser)
 - Opt out of smaller emitters

- Allocation Method Phase III Changes
 - ➤ EU Wide Allocation Plans
 - 27 individual NAPs go
 - Power Sector
 - full auction from 2013
 - > Industrial sectors & aviation
 - 80% gifted phased out to 0% in 2020
 - BUT
 - Certain energy intense sectors "significant leakage risk"
 - Up to 100% free allocation
 - Electricity consumption taken into account

26 March 08

Emissions Trading & Policy Summit, Wellington, NZ



Europe - The EU ETS Cap & International Linking



- EU ETS Phase II
 - ➤ allows CDM-CERs & JI-ERUs
 - ➤ Linked to EU CP1 cap
- EU ETS Phase III
 - ➤ Linking with other mandatory ETS
 - capping absolute emissions
 - Not undermining integrity of EU ETS
 - Cap and Kyoto units linking dependent on post 2012 international agreement
- If International Agreement:
 - Reduction target set at 30% on 1990 levels
 - CERs & ERUs allowed up to 50% of reduction target
- If no International Agreement:
 - Reduction target set at 20% on 1990 levels
 - No post 2012 CERs & ERUs allowed
 - International CDM project uncertainty created

26 March 08

Emissions Trading & Policy Summit, Wellington, NZ

27



Supply and Demand Considerations

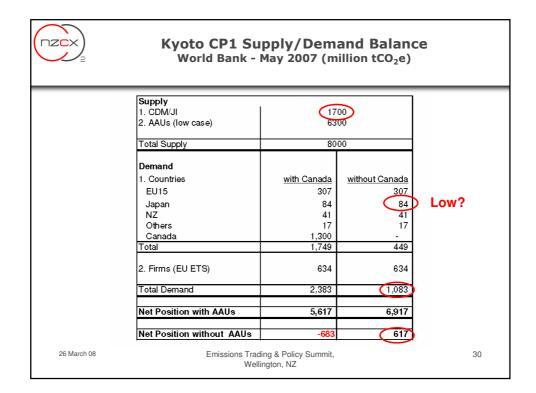
26 March 08

Emissions Trading & Policy Summit, Wellington, NZ



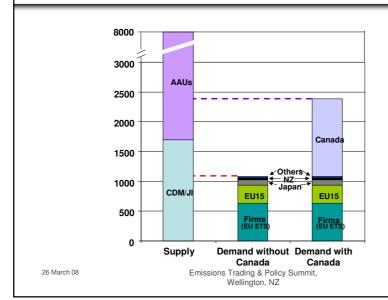
CDM CERs -the Common ETS Currency

	Regime →	Kyoto	EU ETS	EU ETS	Japan	Canada	NZ ETS
			Phase II	Phase III	K/JVETS		
	Unit Type ↓						
	Kyoto Units						
	AAU	Х					X
	CER	Х	Х	?	Х	Х	Х
	ERU	Х	Х	?	Х		Х
* Kyoto	* I-CER	Х					
Forestry	* t-CER	Х					
Units	* RMU	Х					х
	Regulatory						
	EUA		Х	Х			
	NZU						х
	J-VETS				х		
	Canada					х	
26 March 08 Emissions Trading & Policy Summit, Wellington, NZ					29		





The importance of Canada's Kyoto Position



31



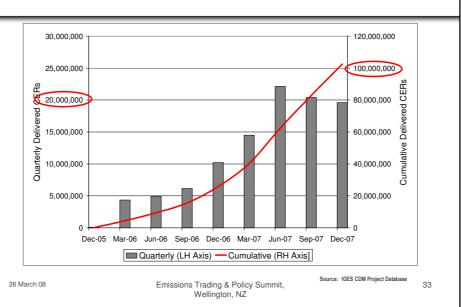
CER Flow Uncertainties Rising

- Delivery Rate Low
 - > CDM Executive Board Constraints
 - Project shortfalls
 - > International Transaction Log
- Low Hanging Fruit Taken
 - ► HFC₂₃
 - ➤ N₂O reductions
- Future Demand Uncertain
 - > Post 2012 international agreement linkage
 - > EU ETS Phase III dependency

26 March 08



Actual CER Issuance Rate





Forecasts of CER Delivery (million tCO₂e)

Total delivery over CP1

	Low	Mid	High
CDM CERs			
UNEP RISØ Centre IDEAcarbon / econ Noble Carbon Credits	1354	1831 1590 1500	2228
JI ERUs			
UNEP RISØ Centre		187	
JI+CDM			
World Bank 2007		1700	

Top 10 Developers over CP1

Top 10 Offset Developer	M tCO2e
ENEL	112
EcoSecurities	104
Orbeo/ Rhodia	93
Climate Change Capital	79
Natsource	78
EDF	74
World Bank	57
Trading Emissions	51
Tricorona	47
Noble Carbon Credits	47
Total (Top 10)	742

Source: Reuters 18 March 08

IDEAcarbon / econ:

- "Delivery will be back-loaded
- · Low & Mid Scenarios: 25% issued in 2012
- High scenario: > 33% issued in 2012"

- 456 projects cut to 402 (forecast 130 Mt)
- · Missed projected deliveries
- €43.3m loss for 2007

Emissions Trading & Policy Summit, Wellington, NZ



Kyoto Market's Structure and Price Drivers

26 March 08

Emissions Trading & Policy Summit, Wellington, NZ

35



De-mystifying the emissions market

Experience of EU ETS in context of market sophistication

- > The NZ ETS will be first and foremost a compliance market
- > Obligations to quantify and purchase allowances
- > Sell once your requirements are quantified, banking and future obligations are understood
- > Compliance period spot and physical forward contracts
- > Development of risk management tools (futures & options) will occur in time.

26 March 08

Emissions Trading & Policy Summit, Wellington, NZ

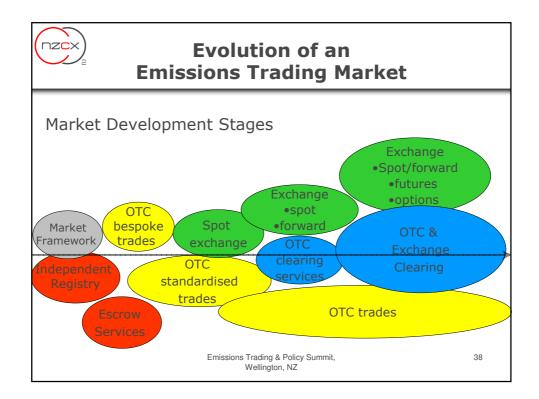


Who are the participants in an emissions market?

- Buyers/ sellers
- > Project developers
- Brokers
- Financial institutions that provide project finance and trading liquidity in the market
- > Exchanges that provide a trading platform
- > Clearing House/ Settlement service providers
- > Plus verifiers, auditors and advisory companies
- > Government controlled National Registry & ITL

26 March 08

Emissions Trading & Policy Summit, Wellington, NZ





Instruments Traded

Physical (Compliance Market)

NZUs/ Other Kyoto Allowances

- Allocated/ auctioned allowances
- Project based allowances (primary market)
- Secondary market spot transactions
- Physical forward compliance transactions

Financial

- > Futures
- > Options

There are more esoteric instruments traded and settlement mechanisms but in our view these are the most widely used

26 March 08

Emissions Trading & Policy Summit, Wellington, NZ

39



Update on International OTC Markets

- ~70% of volumes traded OTC brokers/ bilateral
- LEBA index for structured products
- Primary and secondary market transactions
- Industry standard settlement contracts (ERPA/ EFET/ ISDA)
- Convergence of OTC trading and central settlement solutions
- ▶ LCHClearnet EUA's & CER with margining against LEBA prices
- Clearport/ AsiaClear/ ICE Clear Europe/ ASX electricity



Update on International Exchange Markets

- Development of futures and options
- CERs focus of product development
- Auction systems for CDM projects
- Climate Exchange Inc (ECX, CCX, Climate Spot, Montreal)
- BlueNext, Nordpool, EEX/Eurex, Climex, EEXA
- GreenExchange NYMEX with partner banks and brokers
- Selection of international exchange carbon announcements; SGX, HKEX, ASX, Australian Climate Exchange, JSE, Korea, Beijing Climate exchange.....

26 March 08

Emissions Trading & Policy Summit, Wellington, NZ

41

42



Update on Carbon Trading & Funds

- Carbon investment indexes developing BGCI (80% EUA/20% CER)
- Carbon funds; estimated to be ~US\$12.5 Billion currently invested
- Clean energy projects attracted US\$75Billion of funds in 2006
- > CDM flow and bottlenecks have affected sector share price performance





International Kyoto Markets

AAUs - Assigned Amount Units

- > Units are assigned to governments
- ➤ GIS AAUs
- > Early stage of privately traded AAU market with limited term sheets
- > Supply mostly from former Soviet Bloc countries
- ➤ Unacceptable in EU ETS
- > Reputation issues may exist
- > Strategic asset for Governments linked to funding and energy deals

26 March 08

Emissions Trading & Policy Summit, Wellington, NZ

43



International Kyoto Markets

CERs - Certified Emissions Reductions

- > Units generated by Clean Development Mechanism projects
- Accepted in EU ETS and indexed to EUA price
- Price driven by delivery factors
 - CDM bottleneck up-to 50% projects being sent for further review
 - HFC 23's completed and other technologies longer lead time
 - Analysts estimating ~1.3-2.5 billion CER's 2008-2012
 - Secondary market CERs trade in a 5-6 Euro discount range to EUA's

Significant international trading (note only 100 million actually issued)

CDM Market	Value (Euros)	Tonnes of CO2e	Average Price
2007 Total CDM Market	12,000,000,000	947,000,000	12.67
2007 Secondary CER market	5,700,000,000	350,000,000	16.29
2006 Secondary CER market	571,000,000	40,000,000	14.28

Source: Point Carbon

Emissions Trading & Policy Summit, Wellington, NZ



International Kyoto Markets

ERUs - Emissions Reduction Units

- > Units generated internationally by Joint Implementation Projects
- Generated in NZ under the previous Government policy on Projects to Reduce Emissions
- > Can be sold internationally
- > Accepted in EU ETS (2008-2012)
- > Term sheets agreed and finalised in ERPA contract
- Price comparable with CER's (less liquidity but potentially stronger legal jurisdictions)

26 March 08

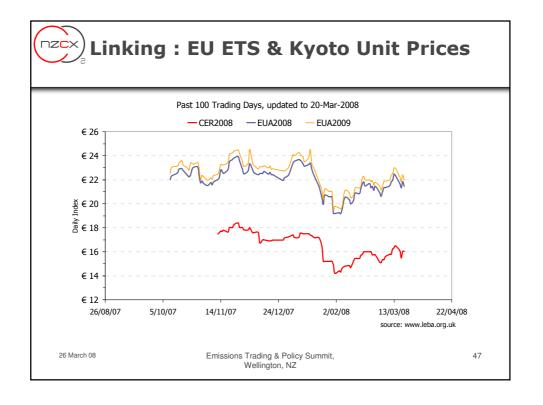
Emissions Trading & Policy Summit, Wellington, NZ 45



International Kyoto Markets

RMUs - ReMoval Units

- ➤ Units are held by Kyoto governments, a large number of which are likely to hold these until the end of CP1
- > To date not aware of trades occurring internationally
- > Unacceptable in EU ETS



Current Hierarchy of Allowance Prices

- > EUA
- Secondary Market CERs/ ERUs
- > GIS AAUs & AAUs
- Primary Market CERs/ ERUs
- > VERs (GS/ VCS)
- > Grey Market Allowances

26 March 08

Emissions Trading & Policy Summit, Wellington, NZ

- NZU?



EU ETS Price Drivers

➤ Average daily volume of EUA's 3 – 7 million tonnes

Volume and price affected by;

- > National Allocation Plans
- > Banking relationship with future allocation plans and auctioning
- > Fuel costs and fuel switching
- Weather
- ➤ CDM mechanism in line with national CER caps (5-12%)
- > Economic activity slow down due to US & EU market conditions
- > Implementation of ITL by EC may impact on ETS in 08

26 March 08

Emissions Trading & Policy Summit, Wellington, NZ

49



Price Drivers – Supply and Demand ... or in the hand of the regulator?

Domestic Design

- Sectors/Allocation methodology
- NZ generation profile (reduced fuel switching impact)
- Potential limitations on international linking tied back to domestic reductions
- Divest obligations

International Linking

- International plans (Canada/ Russia/Ukraine)
- Fungibility
- International Price Taker
- Transaction costs of secondary CERs compared with CDM projects
- Credit/delivery risk

26 March 08

Emissions Trading & Policy Summit, Wellington, NZ



International Market Projections

Point Carbon 2008 Carbon Markets Report

- > Global carbon markets worth Euro\$40 Billion in 07
- > Total traded volume increased 64% to 2.7 billion tons in 07
- > 3700 Point Carbon Survey Respondents;
 - > on average expect a carbon price of Euro24/ton in 2010
 - > and Euro35/ton in 2020
 - > 72% expect there to be a global reference price for carbon by 2020
- ➤ Point Carbon predicts 2008 global carbon market will be Euro63 Billion with 4.2 billion tons carbon traded

26 March 08

Emissions Trading & Policy Summit, Wellington, NZ

51



For further information, please contact us:

Stuart Frazer Wellington

L1, 108 The Terrace PO Box 10-310

Wellington 6143

Murray Dyer, Karen Price

Auckland

11 Bacons Lane Chancery Square

Auckland Central 1143

t: 04 473 3126 f: 04 499 7181 info@nzcx.com www.nzcx.com

26 March 08

Emissions Trading & Policy Summit, Wellington, NZ